

• (111111)

FARO

Designer Simone Bernocchi,

an Italian archirect born in Cremona on the river Pad, graduated from the Polytechnic University of Milan with major in architecture.

"Architect in one of the most exciting professions in the world, because even though almost everything has already been created on Earth, design is still the biggest adventure".

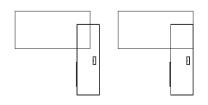









The cabinet can be arranged in two positions.



Faro is a new execitive furniture series composed of the elements that create representative and functional workplaces. The structure pattern is available in two finsihes – light and dark sycamore. Combined with white and black elements, it perfectly emphasizes on prestige and elegance as well as individualism. Faro looks supremely in small and large rooms. According to the individual taste, the desk can be supplied with a side cupboard. This managerial furniture set ensures that all necessary things are easily accessible.









Electric height adjustable **Faro** desk has a height regulation ranging from 760 mm to 1300 mm creating both sitting and standing options. Additionally it is equipped with the ISP – Intelligent System Protection – which is an anti-collision system forcing the desk to stop when an obstacle is encountered.











For the first time, the technology of synchronous 30 structure was used in the production of plates for **Faro**. In order to make it more autenthic, both the wood pattern and the surface texture were reproduced with greater accuracy and precision.











Modern interiors make a perfect background for the minimalist form of **Faro** furniture. Simple geometricshapes and a limited but carefully selected number of pieces of furniture allows to create the result of austere and tasteful elegance.







The wood-like texture can be both seen and felt by touch. The effect of noble matt veneer is highlighted by the glossy pores on the melamine surface. The choice of this decor was inspired by the very natural colour of sycamore.



AMBER OAK







BLACK HPL

173



STORAGES AND CUPBOARDS











SLD12HT

416 600 587



SLD13HT

416 600 587

MIT12

1200 600 740



MIT21

MIT7

1400 | 422 | 1280 55 1/8'' | 16 5/8'' | 50 1/2''



MIT18

1400 422 879

55 1/8" 16 5/8" 34 5/8"

MIT8 MIT15

MIT16 916 [418] 1661 916 [418] 1661 916 [418] 1661 916 [418] 1661 916 [418] 2077 1363] 418 [1280 916 [418] 1299 980 [418] 1280 36 1/8"] 16 1/2" [55 1/2" 36 1/8"] 16 1/2" [55 1/2" 36 1/8"] 16 1/2" [55 1/2" 36 1/8"] 16 1/2" [35 1/2" [35 1/2" 36 1/8"] 16 1/2" [35 1/2" [35 1/2" 36 1/8"] 16 1/2" [35 1/2" [35 1/2" 36 1/8"] 16 1/2" [35 1/2"

MIT2R

P

MIT10

Ø 800 | 740 31 1/2'' | 29 1/8''

MIT19 MIT20 MIT22 S100 desk pad

MIT3KD

2219 | 1000 | 740 87 1/2" | 39 3/8" | 29 1/8"

MIT4KD 2019 | 1000 | 740 79 5/8" | 39 3/8" | 29 1/8"

DESKS

MIT1 2278 | 2080 | 740 89 3/4" | 82" | 29 1/8"

2078 2080 740 81 7/8" 82" 29 1/8"

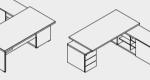
TABLES

MIT9

1000 | 600 | 450 39 3/8" | 23 5/8" | 17 3/4"

MIT2





MIT1R 2000 | 2080 | 760-1300 78 3/4" 81 7/8" 29 7/8" - 51 1/8"

MIT1KD 2497 | 2080 | 740 98 3/8" | 82" | 29 1/8"

1800 | 2080 | 760-1300 70 7/8" | 81 7/8" | 29 7/8"- 51 1/8"

MIT2KD 2297 | 2080 | 740 90 1/2" | 82" | 29 1/8"

MIT17 Ø 1200 | 740 47 1/4" | 29 1/8"



SLD13 W | D | H MIT1 W | D | H MIT11 2200 | 1100 | 740 86 3/4" | 43 3/8" | 29 1/8"

MIT3

2000 | 1000 | 740 78 7/8'' | 39 3/8'' | 29 1/8''

70 7/8" 39 3/8" 29 1/8"

MIT4 1800 | 1000 | 740

The manufacturer reserves the right to introduce alterations to the products and their marking without changing the general design. The present catalogue does not constitute a legally binding offer and is published solely for information purposes. Orders may be placed only on the basis of the current price list, available at authorised distributors. More details can be found at www.mdd.eu Colours of shown materials may differ from the real ones. The producer reserves a right to introduce changes of colours and patterns of the presented products.

